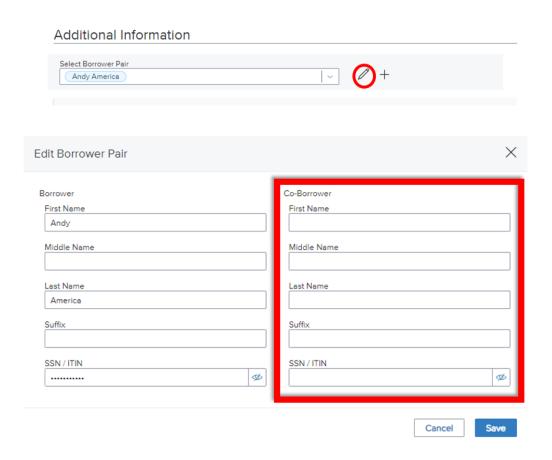


Adding Co-Borrowers or Co-Mortgagors

After entering all of the 1003 information for the initial borrower(s), you can then add a co-borrower or co-mortgagor.

To Add Co-Borrower:

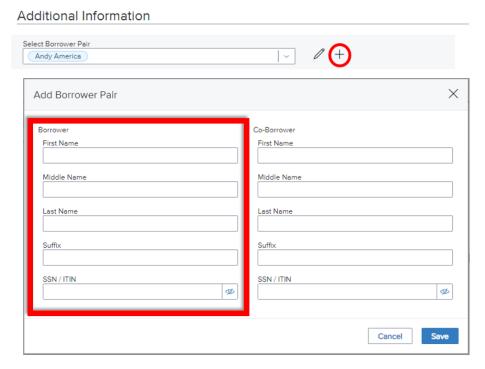
1 At the top of the page, click the **Pencil** button.



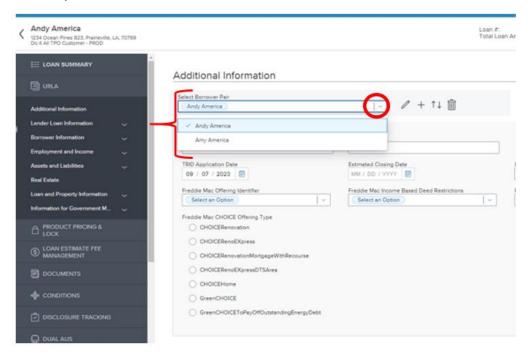
- **2** Enter the required information for the co-borrower.
- 3 When finished, click Save.
- **4** Complete all of the information on each of the 1003 tabs for the co-borrower, just as you did for the initial borrower(s).

To Add Co-Mortgagors:

1 At the top of the page, click the **Plus** button.



- 2 Enter the required information for the co-mortgagor(s).
- 3 When finished, click Save.
- 4 At the top of the page, select the new borrower pair from the **Select Borrower** Pair drop-down list.



5 Complete all of the information on each of the 1003 tabs for the co-mortgagor(s), just as you did for the initial borrower(s).